
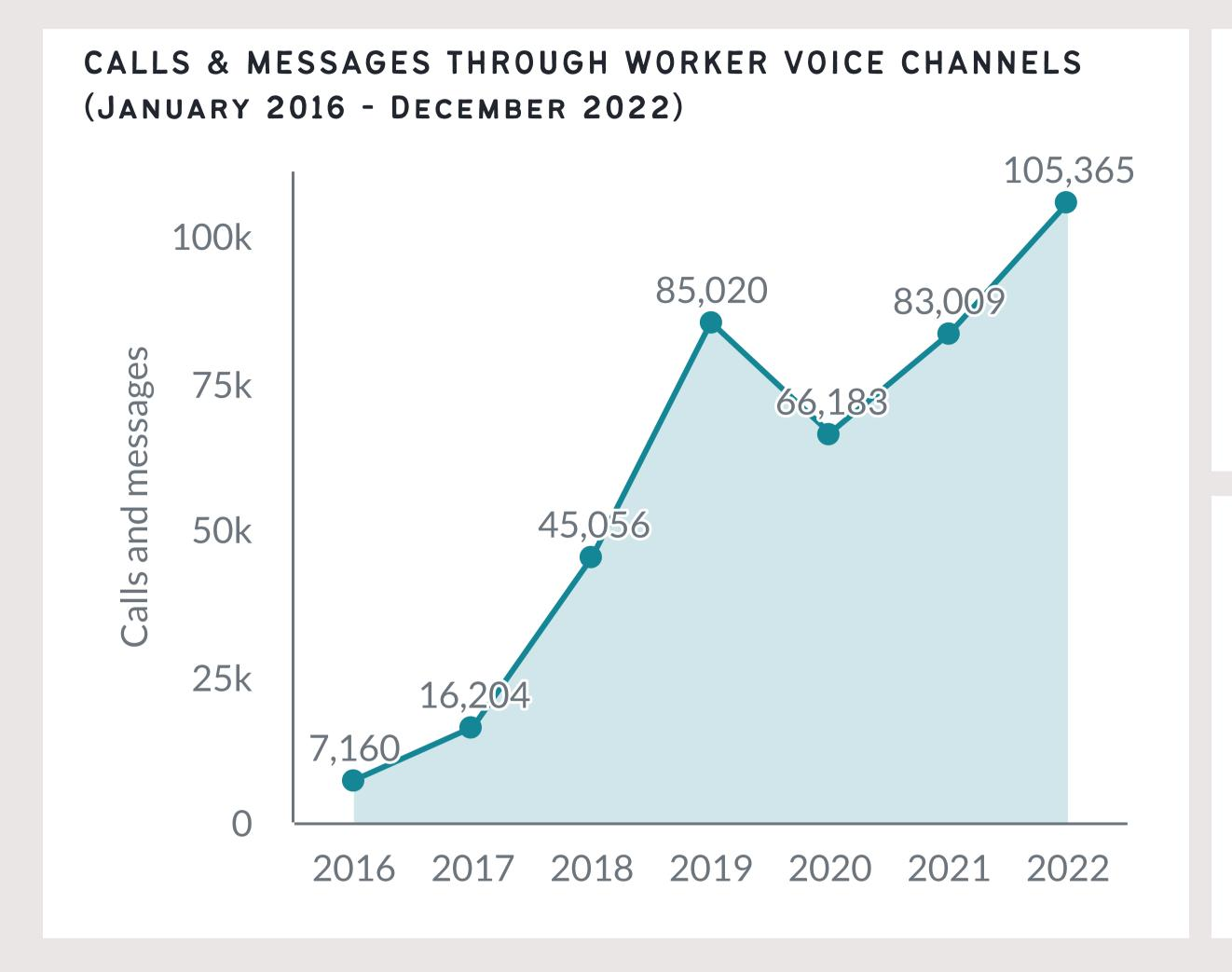
ISSARA INSTITUTE

ANNUAL REACH & IMPACT METRICS 2022



WORKER VOICE & EMPOWERMENT



WORKER VOICE COVERAGE

307,766

BURMESE, INDONESIAN, KHMER, NEPALESE, THAI

GOLDEN DREAMS
USERS

44,744

REGISTERED USERS

WORKER-LED OUTREACH

185,641

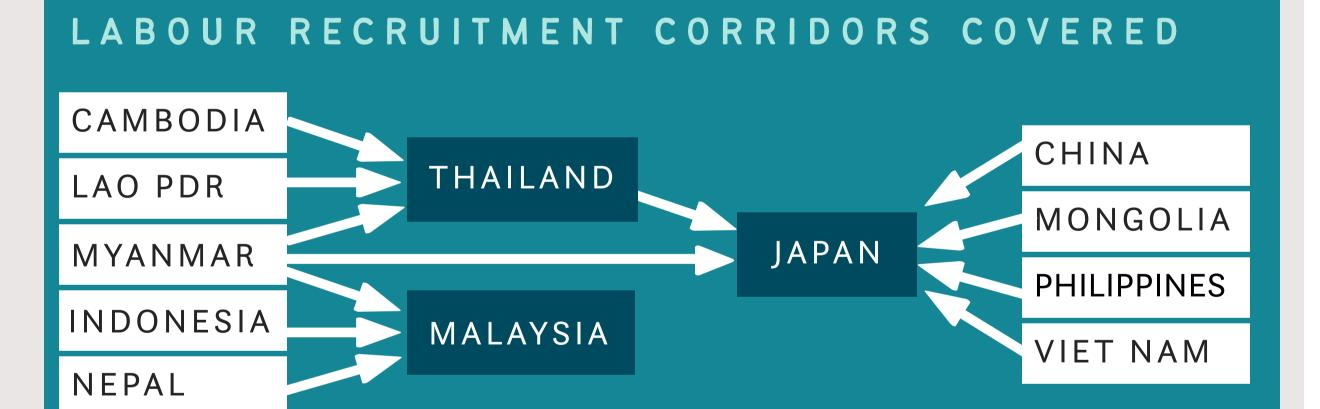
MIGRANTS TRAINED & EMPOWERED BY MIGRANTS

PRE-DEPARTURE TRAINING

10,740

JOB SEEKERS EDUCATED

TRANSFORMING SUPPLY CHAINS



WORKER DRIVEN REMEDIATION

34,608

WORKER-REPORTED CASES REMEDIATED

BUSINESS
CAPACITY BUILDING

137

SUPPLIERS &
RECRUITERS TRAINED

MOST COMMON FORMS OF LABOUR EXPLOITATION REMEDIATED IN 2022

- WORKING CONDITIONS: Forced overtime; cheated on annual or sick leave; heavy workloads with reduced workforce; persistent and degrading threats and verbal/physical abuse by HR, line supervisor, etc.
- RECRUITMENT: Illegal fees charged to workers; legal documents not provided to foreign migrant workers
- PAYMENT: Wage theft through unreasonable or unfair targets, or manipulation of timesheets
- LIVING CONDITIONS: Hazardous or unsanitary dorm/canteen

REMEDIATION OWED (USD)

\$1.4 M

AS VALIDATED BY WORKERS

REMEDIATION PAID (USD)

\$542 K

AS VALIDATED BY WORKERS

HOW WE DO IT: COST-EFFECTIVENESS & SCALE THROUGH NETWORKS & TECH

2022 EXPENDITURE

\$1.2 M

US DOLLARS

PEOPLE POWER

28

ISSARA STAFF

STRATEGIC PARTNERS

13

GLOBAL BRANDS & RETAILERS

WORKER LEADERS & AMBASSADORS

625

ACROSS THE REGION

CIVIL SOCIETY PARTNERS

35

AND GROWING

SOFTWARE DEVELOPED

2

INCLUSIVE LABOUR MONITORING & GOLDEN DREAMS ACADEMIC COLLABORATIONS

2

MIT & STANFORD